
# 2024 CARSON RIVER WATERSHED WATER AND SEWER RATES

March 15, 2024 Advisory Report prepared by: Lindsay Marsh, Water Specialist I Carson Water Subconservancy District





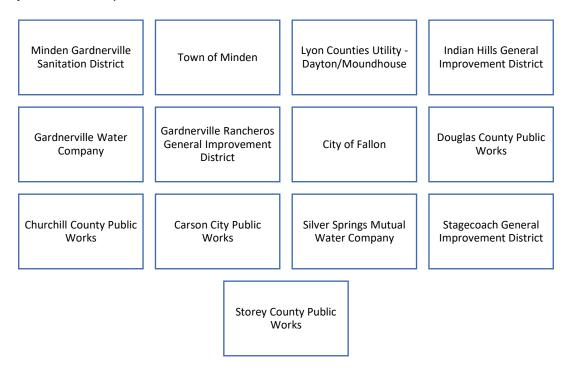
2024 CARSON RIVER WATERSHED WATER AND SEWER RATES	1
Introduction:	4
SUMMARY OF WATER RATE CHANGES:	5
SUMMARY OF SEWER CHANGES:	7
APPENDIX A: WATER RATE SHEETS	A1
CARSON CITY: WATER RATES	A2
Churchill County: Water Rates	A6
Douglas County Water Rates	A9
CITY OF FALLON WATER RATES (2023)	A13
GARDNERVILLE RANCHOS GENERAL IMPROVEMENT DISTRICT: WATER RATES	A16
GARDNERVILLE WATER COMPANY: WATER RATES	A19
INDIAN HILLS GENERAL IMPROVEMENT DISTRICT: WATER RATES	A22
LYON COUNTY UTILITIES – DAYTON AND MOUNDHOUSE: WATER RATES	A25
Town of Minden: Water Rates	A28
SILVER SPRINGS MUTUAL WATER COMPANY: WATER RATES	A32
STAGECOACH GENERAL IMPROVEMENT DISTRICT: WATER RATES	A35
STOREY COUNTY: WATER RATE	A38
TRUCKEE MEADOWS WATER AUTHORITY: WATER RATES	A41
APPENDIX B: SEWER RATE SHEETS	B1
Carson City Sewer Rates	B2
Churchill County Sewer Rates	B4
Douglas County: Sewer Rate	B6
CITY OF FALLON: Sewer RATES (2023)	B8
GARDNERVILLE RANCHOS GENERAL IMPROVEMENT DISTRICT: SEWER RATES	B10
GARDNERVILLE WATER COMPANY: SEWER RATES	B12
Indian Hills General Improvement District: Sewer Rates	B14
LYON COUNTY UTILITIES – DAYTON AND MOUNDHOUSE: SEWER RATES	B16
MINDEN GARDNERVILLE SANITATION DISTRICT: SEWER RATES	B18
LYON COUNTY UTILITIES — SILVER SPRINGS:	B20
STAGECOACH GENERAL IMPROVEMENT DISTRICT: SEWER RATES	B22
STOREY COUNTY: SEWER RATE	R24

## Introduction:

The central purpose of Carson Water Subconservancy District's (CWSD) advisory report "Water and Sewer Rates in the Carson River Watershed" is to collect and publish the water and sewer rate data of the 13 major water purveyors and sewer districts in our watershed. This report is made available to each water purveyor and to the public via our website www.cwsd.org.

We appreciate the time and effort of water purveyor staff members in providing and checking the data in this report:

Major Water Purveyors and Sewer Districts in the Carson River Watershed:



This report includes a water data sheet followed by a sewer data sheet for each water purvey and sewer district. On the water rate data sheet, general information about each water entity includes: service area population.

- Annual demand
- Total service connections separated into customer classes.
- Percentage of metered and unmetered connections
- ➤ Number of re-use connections

- Bill frequency
- Unidentified system losses
- If the entity has a conservation plan and reason for doing so.
- > Date the current water rate became effective

Water rates include base rate and volume charge for water for both residential and commercial users (Appendix A). In addition, connection fees and storm water fees are also listed if applicable. Highlights of changes in water rates follow in the next section, Summary of Water Rate Changes.

Sewer rates are included for each sewer district in Appendix B. Minden Gardnerville Sanitation District (MGSD) provides sewer service to Gardnerville Ranchos General Improvement District, Gardnerville Water Company, and Town of Minden. MGSD bills Gardnerville and Minden residents directly. However, Gardnerville Ranchos General Improvement District, through an agreement with MGSD, collects sewer fees. The Stagecoach General Improvement District service area only has septic systems; therefore, sewer rates are not applicable. Lyon County provides sewer service in three areas of the county: Dayton, Moundhouse area and within Silver Springs Mutual Water Company's service area.

For informational purposes, Truckee Meadow Water Authority's (TMWA) water rates are included in this report. TMWA also has different rate schedules for former service areas of STMGID and Washoe County. TMWA's latest rate schedule can be accessed via their website, <a href="https://tmwa.com/">https://tmwa.com/</a>, or from hyperlinks listed on the bottom of TMWA's rate sheet page in Appendix.

## Summary of Water Rate Changes:

Several entities increased their water rates over the past year. Of these, several water purveyor's boards have approved water rate increases for multiple years. Carson City, Churchill County, Douglas County, Lyon County, Stagecoach GID, and Storey County continue to increase water rates annually. Many of the increases will reach completion this year. Table 2.1 summarizes water rate changes as of 1/01/2024.

Table 1.1 Summary of Water Rate Changes

Water Rate Changes as of 1/1/2024		
Water Purveyor	Approved Annual Increase Date	
Carson City Public Works	Annual Increase approved; effective 7/1/2021 - 7/1/2024. Connection fee increase.	
Churchill County Public Works	2.5% Annual Increase Effective 1/1; Tier rate over 20k/gal increased to \$3.45 per k/gallons.	
Douglas County	Water Rate Resolution passed in 2019, will increase rates annually on 7/1 through 6/30/2024.	
Gardnerville Water Company	8% increase on 1/1/2024	
Lyon County Utilities	Increased 1/1/20 and will also increase annually on 7/1 2020 - 7/1/ 2024.	
	Large increase in commercial hookup fees. An increase in residential hookup fees will also be expected in the next year. A study is currently being	
Storey County	done to raise monthly rates.	

Table 1.2 Summary of Unchanged Water Rates in 2023

Unchanged Water Rates as of 1/1/2024			
Water Purveyor	Approved Annual Increase Date		
City of Fallon	No change communicated. Response not received from this purveyor.		
Gardnerville Ranchos General Improvement District	No Change.		
Indian Hills General Improvement District	No Change. However, anticipating a rate increase in 2024.		
Town of Minden	No Change		
Silver Springs Mutual Water Company	No Change		
Stagecoach General Improvement District	No change. Rate change for 2024 is currently under review by the board.		

## Summary of Sewer Changes:

The sewer rate increases over the past year are listed below. Several water purveyors have sewer rate increases that have been approved for multiple years by their respective boards.

Table 2.1 Summary of Sewer Rate Changes

Sewer Rate Changes as of 1/1/2024		
Water Purveyor	Approved Annual Increase Date	
Carson City Public Works	Annual Increase approved; effective 7/1/2021 -7/1/2024	
Churchill County Public Works	2.5% Annual Increase Effective 1/1/2024	
Lyon County Utilities Dayton/ Moundhouse	Increased 1/1/20 and will also increase 7.55% annually on 7/1 2020 - 7/1/ 2024.	
Storey County	Increase annually starting 2020 through 2024.	
Lyon County - Silver Springs	Increase to monthly rate.	
Minden Gardnerville Sanitation District (MGSD)	Quarterly rates have been significantly raised. Established quarterly rate increase through 2029. All connection fees were discontinued. These fees will be instead combined into a capacity fee that varies depending on service area.	
Gardnerville Ranchos General Improvement District	Provided by MGSD please reference.	
Gardnerville Water Company	Provided by MGSD please reference.	
Town of Minden	Provided by MGSD please reference.	
Douglas County Public Works	Connection fee increase. Monthly rates will increase on July 1 <sup>st</sup> , 2024.	

Table 2.2 Summary of Unchanged Sewer Rates in 2023

Unchanged Sewer Rates as of 1/1/2024		
Water Purveyor Approved Annual Increase Date		
City of Fallon	No change communicated. Response not	
received from this purveyor.		
Stagecoach GID	N/A -Septic Only	

Appendix A: Water Rate Sheets

Carson City: Water Rates	

## Water Rates as of January 1, 2024

### **Base Rate**

Dase Nate	T
Meter Size	Monthly Base Rate:
≤ 5/8	\$ 30.83
1	\$ 46.92
1 1/2	\$ 70.03
2	\$ 87.12
3	\$ 127.34
4	\$ 167.56
6	\$ 247.98
10	\$ 616.61
Single Family Residential	
Usage Chg per k/gal*	
0 - 5 @ \$1.98	
≥ 6 ≤ 30 @ \$3.45	
> 30 @ \$5.53	
Multifamily Residential	
\$ 2.24 per k/gal	
Base Rate \$10.92 Per Unit	
	Industrial /
Commercial	Manufacturing
\$ 3.98 per k/gal	\$4.17 per k/gal
Large Commercial	1
\$4.17 per k/gal	

See Carson City Public Works Rate Schedule

Water Rate Fee Increases: Beginning on July 1, 2025, The monthly base rate will be adjusted annually on July 1 of each year based based on the increase of the Consumer Price Index-All Urban Consumers (CPI-U) for the west urban area, as published by the Bureau of Labor Statistics The adjustment is based on the index published in December of the preceding year, with a minimum increase of zero percent and a cap of a 3% increase per year.

## **Carson City**

<b>Connection Fees:</b>		<b>Residential and Co</b>	mmercial:	
Meter Size			Meter & Service Installation (city instal	lled)
≤	≤ 5/8"	\$3,730.12	≤ 5/8"	\$1,522.50
	1"	\$9,324.25	1"	\$1,785.00
1:	1/2"*	\$6,743.08	1 1/2"	\$2,835.00
	2"*	\$6,743.08	2"	\$3,675.00
	3"*	\$6,743.08	3"	\$5,880.00
	4"*	\$6,743.08	4"	\$9,754.45
	6"*	\$6,743.08	6"	\$14,280.00
Multifamily pe	r unit	\$1,119.25		

<sup>\* 1 1/2</sup> inch and larger: Charge per gallon per minute (GPM)

Is connection fee increase anticipated in 2024?

Yes

Water Connection Fee Increases: Beginning on July 1, 2021, The connection charges will be adjusted annually on July 1 of each year based on the increase of the the Engineering News Rocord's Construction Cost Index. The adjustment is based on the index published in December of the preceding year, with a minimum increase of zero percent and a cap of a 3% increase per year.

Stormwater Rates:		Grouped Impervious Area Property Rates	
Classification:	Monthly Rate	Classification:	Monthly Rate
Single Family Property:			
Single Story < 1600 ft <sup>2</sup> ;			
Multi Story < 2400 ft <sup>2</sup>	\$7.50	Small < 0.25 acre	\$30.00
Single Family Property: Single Story 1600 ≤ 2400 ft <sup>2;</sup> Multi Story 2400 ≤ 3600 ft <sup>2</sup>	\$12.50	Medium > 0.25 ≤ 0.99 acre	\$60.00
Single Family Property: Single Story > 2400 ft <sup>2</sup> ; Multi Story > 3600 ft <sup>2</sup>	\$15.00	Large ≥ 1 ≤ 4.99 acres	\$120.00
		Very Large ≥ 5 acres	\$180.00

## **Carson City**

### **Questions:**

Is water rate increase anticipated in 2024?

Yes, 3 % annual increase on 7/1

Are rates posted on your website: Yes

https://www.carson.org/home/showpublisheddocument/80899/637921815402600000

General information on your service area:

Population of Service Area:57,000Annual Demand (AF):11,000

Service Connections: 18,317

Residential: 16,445
Mutli-Family: Not split out
Commercial: 1,747
Irrigation: not split out
Other: 125

Metered Connections: 100% Unmetered Connections: 0 Re-Use Connections: 5

Bill Frequency: monthly

Unidentified

System Losses: <9% Conservation Plan: Yes

Water

Conservation conserves

**Reason for** precious **Water Conservation:** resources.

Churchill County: Water Rates	
Carson Water Subconservancy District	

## **Churchill County**

## Water Rates As Of January 1, 2024

Meter Size	Monthly Base Rate:
≤ 5/8"	\$ 58.00
1"	\$ 58.00
1 1/2"	\$ 86.80
2"	\$ 135.30
3"	\$ 281.80
4"	\$ 410.00
6"	\$ 819.70
10"	n/a

## Single Family Residential

Usage Chg per k/gal\*

0 - 6@ \$2.15

≥ 6 ≤ 20 @\$2.65

> 20 @\$3.45

## Multifamily Residential Usage Chg per k/gal\*

Meter charge priced based on meter size + \$58.00

0 - 6@ \$2.15

≥ 6 ≤ 20 @\$2.65

> 20 @\$3.45

## All Commercial/Industrial/

Manufacturing

Usage Chg per k/gal\*

\$ 86.80 base rate

0 - 6@ \$2.15

≥ 6 ≤ 20 @\$2.65

> 20 @\$3.45

Stormwater Rates:	N/A
-------------------	-----

## **Churchill County**

Connection Fees:	_	
Residential:	≤ 3/4"	\$7,200
	1"	\$7,200
Commercial:	≤ 3/4"	\$7,000
	1"	\$7,600
	1 1/2"	\$9,200
	2"	\$11,000
Multi-Family Housing:		Cost per individual unit
Individually Metered on Parcels wit	th a residential unit	
density ≤ 8 units per acre per each	unit	\$7,200
Individually Metered on Parcels wit	th a residential unit	
density ≥ 9 units per acre		\$5,400

Commercial Connection Fees calculated by **Water Equivalent Residential Customer (WERC)** value: 1 WERC = 550 gpd; fee per WERC = \$454.00

**Questions:** 

Is water rate increase anticipated in 2024?

Yes, 2.5% annually

Are rates posted on your website: Yes/No Yes <a href="http://nv-churchillcounty.civicplus.com/index.aspx?NID=105">http://nv-churchillcounty.civicplus.com/index.aspx?NID=105</a>

General information on your service area:

Population of Service Area:1,133Annual Demand (AF):173Service Connections:461

Residential: 447

Mutli-Family: 3

Commercial: 11

Irrigation: 0

Other: 0

Metered Connections:461Unmetered Connections:0Re-Use Connections:0

Bill Frequency: monthly

Unidentified

System Losses: 8.20%

**Conservation Plan:** Yes, 2019

Reason for

Water Conservation: Long-term sustainability

Douglas County Water Rates	

## **Douglas County - Carson Valley**

includes first 4k gallons

## Water Rates As Of January 2024 (Effective July 1, 2023 through June 30, 2025) Residential Base Rate

Meter Size		Month	ly Base Rate:
	≤ 5/8"	\$	39.14
	3/4"	\$	39.14
	1"	\$	80.90
	1 1/2"	\$	149.50
	2"	\$	234.16

### **Commercial Base Rate**

Meter Size	Monthly Base Rate:
≤ 5/8"	\$ 40.12
3/4"	\$ 40.12
1"	\$ 85.46
1 1/2"	\$ 160.17
2"	\$ 251.84
3"	\$ 513.34
4"	\$ 787.40
6"	\$ 1,544.23
8"	\$ 2,451.12

## **Irrigation Base Rate**

Meter Size	Monthly Base Rate:
≤ 5/8"	\$ 21.47
3/4"	\$ 21.47
1"	\$ 38.82
1 1/2"	\$ 66.88
2"	\$ 102.57
3"	\$ 214.84
4"	\$ 320.97

Single	Family	Resi	dential
	_	_	

Usage	Chg	per	kgai	1
				_

5≥12 at \$3.41

>13-21 at \$4.73

>21 at \$7.45

## Multifamily Residential

## Usage Chg per kgal\*

5≥12 at \$3.41

>13-21 at \$4.73

>21 at \$7.45

## Commercial

## Usage Chg per kgal

All at \$4.27

## Irrigation

## Usage Chg per kgal

All at \$4.59

## **Large Commercial**

N/A

## Douglas County - Carson Valley

<b>Connection Fees:</b>			
Meter Size			
			In addition to connection charge, connection
			within Eagle Ridge subdivision will be
			charged a water supply development fee of
≤ 5/8"	\$	5,024.00	\$450 for each connection.
			In addition to connection charge, connection
			within Clear Creek Development will be
			charged a water supply development fee of
3/4"	\$	5,024.00	\$2500 for each connection.
1"	\$	12,560.00	
1 1/2"	\$	25,120.00	
2"	\$	40,192.00	
3"	\$	80,384.00	
4"	\$	125,600.00	
6"	\$	251,200.00	
8"	\$	401,920.00	
10	\$	1,055,040.00	
Stormwater Rates:		N/A	
Manufacturing Property	\$0.00		
Commercial Property	\$0.00		

## **Douglas County - Carson Valley**

**Questions:** 

Do you anticipate a rate increase in 2024? Water rate Resolution 2019R-032; water

rates will increase annually on 7/1 from 2020

-2024.

Are rates posted on your website: Yes

https://www.douglascountynv .gov/government/department s/public works/water utility

General information on your service area:

**Population of Service Area:** 6,258 Based on 2.5 per residential conncetion

Annual Demand (AF): 2,172
Service Connections: 3,008
Residential: 2,570

Mutli-Family: N/A

Commercial: 289
Irrigation: 138
Other: 11

Metered Connections:3008Unmetered Connections:0Re-Use Connections:1

Bill Frequency: Monthly

Unidentified System Losses:

https://www.douglascountynv.gov/governm

Conservation Plan: Yes <a href="mailto:ent/departments/public\_works/water\_utility">ent/departments/public\_works/water\_utility</a>

Reason for

Water Conservation:

# City of Fallon Water Rates (2023) Updated information was not provided for this year. Previous year's values used for reference.

## City of Fallon

## Water Rates as of January 2023

## **Base Rate**

		Water Treatment
Meter Size	Monthly Base Rate:	Service Charge
3/4"	\$ 15.00	\$ 22.48
1"	\$ 33.18	\$ 37.55
1 1/2"	\$ 66.37	\$ 74.89
2"	\$ 107.02	\$ 119.87
3"	\$ 221.53	\$ 224.88
4"	\$ 321.05	\$ 374.88
6"	\$ 642.10	\$ 749.76

	•
Single Family Residential	
Usage Chg. per 100 cubit ft.	
\$ 1.07	
Multifamily Residential	
Usage Chg. per 100 cubit ft.	
\$ 1.07	
Commercial	Industrial / Manufacturing
Usage Chg. per 100 cubit ft.	Usage Chg. per 100 cubit ft.
\$ 1.07	\$ 1.07
Large Commercial	
Usage Chg. per 100 cubit ft.	
\$ 1.07	

## City of Fallon

## **Connection Fees:**

		Water (	Connection	<b>Water Treatment</b>	
Residential:		Rate:		connection fee	
Mete	er Only			•	
3/4"	\$361.28	\$	4,000.00		\$1,500
1"	\$433.49	\$	8,000.00		\$2,500
1 1/2"	\$825.30	\$	16,000.00		\$5,000
2"	\$1,067.27	\$	25,600.00		\$8,000
3"	\$2,493.17	\$	64,000.00		\$15,000
4"	\$4,053.93	\$	160,000.00		\$25,000
6"	\$6,729.50	\$	320,000.00		\$50,000

Residential Connection Fees = 1 Water Equivalent Residential Customer (WERC) value: 1 WERC = 550 gpd; fee

## Commercial:

Commercial Connection Fees calculated by Water Equivalent Residential Customer (WERC) value: 1 WERC =

Stormwater Rates: N/A

\*Questions: Last Answered 2023\*

*Questions: Last Answered 2023*				
Do you anticipate rate change in 2023?	No			
Are rates posted on your website:	No			
General information on your service area :				
Population of Service Area:	8,606			
Annual Demand (AF):	2,334			
Service Connections:	3,215			
Residential:	2,888			
Mutli-Family:	0			
Commercial:	327			
Irrigation:	0			
Other:	0			
Metered Connections:	3,178			
<b>Unmetered Connections:</b>	N/A			
Re-Use Connections:	N/A			
Bill Frequency:	monthly			
Unidentified				
System Losses:	N/A			
Conservation Plan:	Yes			
Reason for				
Water Conservation:	N/A			

## Gardnerville Ranchos General Improvement <u>District: Water Rates</u>

## Gardnerville Ranchos General Improvement District

## Water Rates as of January 2024

Residential/Commercial Rates:				
	Monthly	Base Rate:		
In-District	\$	21.50		
Outside GRGID	\$	33.00		

Residential/Commercial		
Rates:		
Usage Chg per k/gal*		
<10 In Base		
> 10 \$.90		

<b>Connection Fees:</b>		
Service Size:		Connection Fee A:
	3/4"	\$4,950
	1"	\$8,250
	1.5"	\$16,500
	2"	\$26,400
	2.5"	\$29,600
	3"	\$52,800
	4"	\$82,500

Stormwater Rates:	N/A
Stormwater Kates:	IN/A

## Gardnerville Ranchos General Improvement District

## **Questions:**

	Questions:	
Do you anticipate rate change in 2024?	No	
Are rates posted on your website:	Yes	
https://www.grgid.com/wp-content/uploads/20	018/01/Water%20Rates.pdf	
General information on your service area:		
Population of Service Area:	11,500	
Annual Demand (AF):	3100	
Service Connections:		
Residential:	3,610	
Mutli-Family:	313	
Commercial: N/A	51	
Irrigation:	13	
Other: Schools	3	
Hydrant Meter	rs 2	
Metered Connections:	4,128	
Unmetered Connections:	0	

0

**Re-Use Connections:** 

Car	dnonvill	0 \\/ator	Comp	anv. M	lator Da	otos
Gai	dnervill	<u>e water</u>	COMP	dily. V	valer no	ites

## **Gardnerville Water Company**

## Water Rates as of January 2024

## **Residential, Commericial & Irrigation:**

		<b>Bi-Monthly</b>
Meter Size:		Base Rate:
	3/4"	\$ 41.00
	1"	\$ 69.00
	1 1/2"	\$ 137.00
	2"	\$ 219.00
	3"	\$ 410.00
	4"	\$ 684.00
	6"	\$ 1,025.00
	8"	\$ 1,107.00

Residential Rate:
Usage Chg (k/gal)
≤8 in base
>8@\$1.60
Irrigation Rate:
Usage Chg (k/gal)
≤ 200,000 @\$1.90

Commercial Rate:
Usage Chg (k/gal)
≤20@\$1.60
>20@\$2.50

## **Connection Fees:**

			Wa	ater Rights	Tota	al Impact Fee		
Residential & Commercial Impact	Fee	S	Fe	e (per ERU)	with	n Water Rights	Fire	Impact Fees
3/4"	\$	6,381	\$	8,960	\$	15,341	\$	1,000
1"	\$	10,345	\$	10,140	\$	20,485	\$	2,500
1 1/2"	\$	20,582	\$	13,260	\$	33,842	\$	5,000
2"	\$	26,689	\$	21,840	\$	48,529	\$	8,000
3"	\$	64,871		See Note 6		See Note 6	\$	25,000
4"	\$	86,364		See Note 6		See Note 6	\$	50,000
6"	\$	119,512		See Note 6		See Note 6	\$	80,000
8"	\$	160,507		See Note 6		See Note 6	\$	115,222

Stormwater Rates:	N/A	Fire Hydrant \$1,00
-------------------	-----	---------------------

## Gardnerville Water Company

## **Questions:**

Yes

Do you anticipate rate change in 2024?

Are rates posted on your website: Yes

## https://gardnervillewater.org/rates-and-charges/

General information on your service area:

**Population of Service Area:** 

Annual Demand (AF): 1223 Service Connections: 2432

Residential: 1977
Mutli-Family: 84
Commercial: 285
Irrigation: 85

Other: 0

Metered Connections:2432Unmetered Connections:0Re-Use Connections:0Bill Frequency:Bi-Monthly

Unidentified

System Losses: 5%

**Conservation Plan:** Yes

**Reason for** 

Water Conservation: State requirement

## <u>Indian Hills General Improvement District:</u> <u>Water Rates</u>

## Indian Hills General Improvement District

## Water Rates as of January 2024

## **Indian Hills Residential and Commercial Water Rates**

Meter Size		Mont	thly Base Rate:
	3/4"	\$	36.22
	1"	\$	56.60
	1.5"	\$	118.28
	2"	\$	173.87
	3"	\$	290.36
	4"	\$	586.53
	6"	\$	856.34
	8"	\$	1,292.75
Usage Chg per k/gal*			_
< 10 @\$1.95			
≥ 10 @ \$2.30			

## **Connection Fees:**

3/4"	\$ 5,130.00
1"	\$ 8,550.00
1 1/2"	\$ 17,103.33
2"	\$ 27,360.00
3"	\$ 54,741.33
4"	\$ 85,500.00
6"	\$ 171,100.00
8"	\$ 273,600.00

## **Stormwater Rates:**

Classification:	Monthly Rate
Single Family Property	\$1.00
Multi Family Property	\$1.00
Public Property	\$1.00
Manufacturing Property	\$1.00
Commercial Property	\$1.00

## Indian Hills General Improvement District

## Questions:

Do you anticipate rate change in 2024?

Yes

Are rates posted on your website: Yes http://indianhillsnevada.com/Water\_Department.shtml

General information on your service area:

**Population of Service Area:** 5,962 Annual Demand (AF): 762 **Service Connections:** 2,026

> Residential: 1,945

Mutli-Family: 0 Commercial: 81 Irrigation: 0 Other: 0

**Metered Connections:** all **Unmetered Connections:** none

**Re-Use Connections:** varies, man hours to install water meter

**Bill Frequency:** monthly

Unidentified

**System Losses:** none **Conservation Plan:** Yes

> The District recognizes the importance and appropriateness of conserving domestic water, which requires the imposition of certain restrictions on use in certain circumstances in order to prevent unnecessary use or

Reason for

Water Conservation: waste.

## <u>Lyon County Utilities – Dayton and</u> <u>Moundhouse: Water Rates</u>

## Water Rates as of January 2024

## **Dayton Valley & Mound House Residential**

Meter Size		Month	ly Base Rate:
	3/4"	\$	29.44

## **Dayton Valley & Mound House Residential**

Meter Size	Monthly Base Rate:
3/4"	\$ 29.44
1"	\$ 39.90
1 1/2"	\$ 57.27
2"	\$ 78.11
3"	\$ 133.66
4"	\$ 196.16
6"	\$ 223.89
8"	\$ 282.81
Low Income	\$ 19.74

Single Family Residential/

Commercial

Usage Chg per k/gal\*

≤5 in base >5@\$3.62

## **Connection Fees:**

Dayton and Mound House	
3/4"	\$ 4,303
1"	\$ 8,606
1 1/2"	\$ 17,212
2"	\$ 27,538
3"	\$ 55,076
4"	\$ 86,056
6"	\$ 172,112
8"	\$ 275,380

Stormwater Rates:

Classification: Monthly Rate
Source Water Fee \$1.00

## Lyon County - Dayton and Mound House

## **Questions:**

Yes

Do you anticipate rate change in 2024?

Are rates posted on your website: Yes

https://legistarweb-production.s3.amazonaws.com/uploads/attachment/pdf/472323/Resolution -

Rates.pdf

Population of Service Area: 18,675 Annual Demand (AF): 2,892 total Service Connections: 7,577

Residential: 6,193
Mutli-Family: 723
Commercial: 661
Irrigation: Incl in Commercial

Other:

Metered Connections:100%Unmetered Connections:0Re-Use Connections:0Bill Frequency:Monthly

Unidentified

System Losses: 0.02
Conservation Plan: YES

Reason for

Water Conservation: System Ops

# Town of Minden: Water Rates Carson Water Subconservancy District

## Town of Minden

## Water Rates as of January 2024

Residential Flat Rate:		In Service Area Fees			Residential Only
	Monthly		nthly Quarterly		
Single Family	\$	30.38	\$	91.15	
Patio Home	\$	\$ 26.87		80.60	
Office Residential	\$ 30.38		\$	91.15	
		Out of A			
	N	Monthly Quarterly			
	\$	40.75	\$	122.20	

\$

		٧_	+0.73	7 122.20			
				Ī			
				Commercial - Out of Area Servic		a Service	
Commercial :				fees:			
Metered:		В	ase Rate	Metered:	В	ase Rate	
	3/4"	\$	24.05	3/4"	\$	32.25	
	1"	\$	27.30	1"	\$	36.60	
	1 1/2"	\$	37.60	1 1/2"	\$	50.40	
	2"	\$	61.40	2"	\$	82.30	
	3"	\$	122.75	3"	\$	164.50	
	4" or larger	\$	151.45	4" or larger	\$	203.60	
				per month per equivalent dwelling			

21.32

Commonaiol
Commercial Usage Chg (k/gal)
≤50k @\$1.50
>50-100k @\$1.65
>100k @ \$1.85

**Unmetered:** 

Commercial - Out of				
Area Service fees				
Usage Chg (k/gal)				
≤50k @\$2.05				
>50-100k @\$2.25				
>100k @ \$2.50				

unit

# Town of Minden

Connection Fees:		]				
Residential			brings	town provides		
		Wa	ater right	water right		
single family 3,	/4"	\$	7,225	\$13,035		
single family	1"	\$	7,225	\$16,405		
multi-family unit 3,	/4"	\$	5,420	\$11,105		
multi-family unit	1"	\$	8,955	\$14,375		
Residential >1" pays non-r	esi	denti	al rate			
Non-Residential		Fixed	d Cost			
3,	/4"	\$	5,810	Variable		
	1"	\$	9,180	quote required	Cos	t of water right
1 1,	/2"	\$	17,820		\$6,450	acre-feet (af) per year
	2"	\$	28,590			
	3"	\$	60,130			
	4"	Quo	te Required			
	>4"	Quo	te Required			

### Meter, Installation and Administrative Fees:

ivieter, installation and Administrative re	<b>es.</b>
*	*Inspection fees of \$225.00 are also
3/4" \$ 675	due at the time of water permit
1" \$ 775	
1 1/2" \$ 1,225	
2" \$ 2,175	
3" \$ 2,625	
4" \$ 3,975	
>4" Quote Requi	red

#### Town of Minden

#### **Questions:**

Do you anticipate a rate increase in 2024? No

Are rates posted on your https://www.townofminden.com/DocumentCenter/View/120/

website: <u>Water-And-Trash-Service-Fees-2017-PDF?bidId=</u>

General information on your service area:

**Population of Service Area:** Approximately 3450

**Annual Demand (AF):** 1599 **Service Connections:** 2224

> Residential: 1916 Mutli-Family: 5 Commercial: 266

> > Irrigation:

Other: 35

**Metered Connections:** 

Unmetered Connections: 2

**Re-Use Connections:** 

**Bill Frequency:** quarterly-residential; monthly-commercial

Unidentified

System Losses: Unknown Conservation Plan: Yes/2021

**Reason for** 

Water Conservation: Meets State Requirement

# Silver Springs Mutual Water Company: <u>Water Rates</u>

# Silver Springs Mutual Water Company

#### Water Rates as of January 2024

Residential Base Rate:		Zone 1		Zone 2
	Мо	nthly Base Rate:	M	onthly Base Rate:
3/4"	\$	55.00	\$	59.00
1"	\$	91.85	\$	98.53
1 1/2"	\$	183.15	\$	196.47
2"	\$	293.15	\$	314.47
3"	\$	586.85	\$	629.53
4"	\$	1,008.15	\$	1,081.47
6"	\$	2,310.00	\$	2,478.00

<sup>\*</sup>Water Service Deposit - 4 times base rate; held for 12 months of on-time payments & returned in 13 months.

Commercial/Industrial* Base Rate:		Zone 1		Zone 2	
	Mc	onthly Base Rate:	N	Ionthly Base Rate:	
3/4"	\$	59.00	\$	63.00	
1"	\$	98.53	\$	105.21	
1 1/2"	\$	196.47	\$	209.79	
2"	\$	314.47	\$	335.79	
3"	\$	629.53	\$	672.21	
4"	\$	1,081.47	\$	1,154.79	
6"	\$	2,478.00	\$	2,646.00	

<sup>\*</sup>Water Service Deposit - 4 times base rate; held for 12 months of on-time payments & returned in 13 months.

Single Family Residential
Usage Chg (k/gal)*
< 15,999 gallons in base
≥16≤30,999 gallons @ \$5.00
≥31,000 gallons @ \$6.00
Commercial
Usage Chg (k/gal)
< 15,999 gallons in base
≥16≤30,999 gallons @ \$5.00
≥31,000 gallons @ \$6.00

#### Silver Springs Mutual Water Company

#### **Connection Fees:**

3/4"	\$4,400	+actual cost
1"	\$7,348	+actual cost
1 1/2"	\$14,652	+actual cost
2"	\$23,452	+actual cost
3"	\$46,948	+actual cost
4"	\$80,652	+actual cost
6"	\$184,800	+actual cost
4" Fire	\$5,000	System Service Line
6" Fire	\$7,500	System Service Line
8" Fire	\$10,000	System Service Line
10" Fire	\$12,500	System Service Line

#### **Questions:**

Do you anticipate rate change in 2024? No Are rates posted on your website: Yes

General information on your service area:

Population of Service Area: 3,070
Annual Demand (AF): 463
Service Connections: 1,198

Residential: 1,118

Mutli-Family:

Commercial: 57

Irrigation:

Other: 23

Metered Connections: 100% Unmetered Connections: 0

Re-Use Connections:

Bill Frequency: Monthly

Unidentified System Losses: <6%
Conservation Plan: Yes

We live in a desert climate. Water is a resource which must be managed properly

**Reason for** to provide a sufficient quantity of water to its members and to protect the

Water Conservation: quality of water for the residents of the Silver Springs Community.

# Stagecoach General Improvement District: Water Rates

# Stagecoach General Improvement District

### Water Rates as of January 2024

#### **Stagecoach GID Residential and Commercial Water Rates**

Residential:	Monthly Base Rate:		
	\$	65.00	

#### Commercial:

Meter Size	Monthly Base Rate:
1"	\$ 86.90
1 1/2 "	\$ 105.01
2"	\$ 133.80
3"	\$ 190.60
4"	\$ 248.11
6"	\$ 362.39

Residential
Usage Chg per k/gal*
≤25 in base
>25@\$3.00
Commercial
Usage Chg per k/gal*
< 1 in base
< 1 in base

Water Dedication	.67 af per parcel	
	1 hook-up - none	
	split parcels67 af/parcel	

#### **Connection Fees:**

Residential All Sizes	\$5,000.00	District & Expansion Lo	ts		
Commerical Fees All Sizes					
Fee schedue will be the basis for assessing commercial hook-up fees.					
Equivalent Residential Unit	GPD	Connection Fee	Dedication of Water Right		
1	600	1 X residential fee	None		
2	1,200	2 X residential fee	.67 acre feet		
3	1,800	3 X residential fee	1.34 acre feet		
4	2,400	4 X residential fee	2.01 acre feet		
Plus additional cost for meter larger than 3/4 X 5/8.					

# Stagecoach General Improvement District

#### **Questions:**

Do you anticipate rate change in Currently under

2024? review Are rates posted on your website: Yes

General information on your service area:

Population of Service Area: 1,758
Annual Demand (AF): 196
Service Connections: 615
Residential: 610

Mutli-Family: 3
Commercial: 2
Irrigation: 0
Other: 0

Metered Connections:100%Unmetered Connections:0Re-Use Connections:0

Bill Frequency: Monthly

Unidentified

System Losses: 27%
Conservation Plan: Yes

Reason for

Water Conservation: To protect our natural resources for the future

	Storey County: Water Rate	
Carson Water Subc	oncorvancy District	

# **Storey County**

### Water Rates as of January 1, 2024

#### **Residential Base Rate:**

Meter Size	Monthly Base Rate:	Capitalization Fee:	Total Base Rate:
≤ 5/8"	\$ 36.35	\$ 11.24	\$ 47.59
Single Family Residential			
Usage Chg per k/gal*			
0 - 2 in base			
≥ 2 @ \$3.24			

#### **Commercial Base Rate:**

Meter Size		Monthly Base Rate:	Capitalization Fee:	Total Base Rate:
	≤ 5/8"	\$ 56.86	\$ 11.24	\$ 68.10
Commercial				-
Usage Chg per k/gal*				
0 - 2 in base				
≥ 2 @ \$4.22				

#### **Connection Fees:**

Connection rees.	
Residential:	\$ 2,500.00
Commercial:	
3/4"	\$8,606
1"	\$8,606
1-1/2"	\$17,212
2"	\$27,538
3"	\$55,076
4"	\$86,056
6"	\$172,112
8"	\$275,380

#### **Storey County**

Stormwater Rates: N/A

Classification: Monthly Rate
Single Family Property 36.97 min. for 2k
Multi Family Property \$0.00
Public Property N/A
Manufacturing Property \$0.00
Commercial Property 55.92 min for 2k

**Questions:** 

Do you anticipate a rate increase in 2024? Residential hookups are being audited now, a

significant increase is expected. Monthly rates most

likely increase too

Are rates posted on your website: Yes

General information on your service area:

Population of Service Area: 1030
Annual Demand (AF): 154
Service Connections: 734

Residential: 531 Mutli-Family: 2 Commercial: 199

Irrigation: 2

Other:

**Metered Connections:** 

Unmetered Connections:n/aRe-Use Connections:n/aBill Frequency:Monthly

Unidentified

System Losses: Unknown Conservation Plan: yes

Reason for

**Water Conservation:** 

# <u>Truckee Meadows Water Authority:</u> <u>Water Rates</u>

# **Truckee Meadows Water Authority**

### **Truckee Meadows Water Authority Service Area Monthly Rates:**

Residential:	Monthly Mete		ered	Small Unit Flat Rate:		\$ 43.60
	Base Rat	e	Usage Chg	Multi-Unit Residential		
≤3/4"	\$ 2	1.18	k/gal	•	≤3/4"	\$ 21.18
1"	\$ 2	3.30	≤ 6k @\$1.97		1"	\$ 23.30
1 1/2"	\$ 2	6.51	≤ 6k @\$3.18		1 1/2"	\$ 26.51
2"	\$ 3	0.73	>25k @\$3.72		2"	\$ 30.73
3"	\$ 3	4.95			3"	\$ 34.95
4"	\$ 4	0.21			4"	\$ 40.21
6"	\$ 4	6.61			6"	\$ 46.61
					8"	\$ 54.04
					10"	\$ 63.52

	GMWS					
	Commercial		Tier Quantities	usage rates as		
Commercial:	Metered		re	residential above)		
	Base Rate		Tier 1	Tier 2	Tier3	
≤3/4"	\$ 21.18		Rate	Rate	Rate	
1"	\$ 23.30		Per k/gal	Per k/gal	Per k/gal	
1 1/2"	\$ 26.51		\$1.97	\$3.18	\$3.72	
2"	\$ 30.73	3/4"	0-7k	7,001-30k	>30k	
3"	\$ 34.95	1"	0-14k	>14,001-65k	>65k	
4"	\$ 40.21	1 1/2"	0-28k	20,001-120k	>120k	
6"	\$ 46.61	2"	0-50k	50,001-210k	>210k	
8"	\$ 54.04	3"	0-165k	165,001-640k	> 640k	
10"	\$ 63.52		See link below fo	r 4"-10" tiers		

ormer Washoe County Water Utility Monthly Rates and Charges:									
Residential:			Monthly Metered						
	E	Base Rate	Meters <1.5"	Meters > 1.5"					
≤3/4	"	\$ 19.91	Usage Chg	Usage Chg					
1	"	\$ 25.61	k/gal	k/gal					
1 1/2	"	\$ 36.63	<6,999@\$2.85	<28,999@\$2.85	•				
2	"	\$ 48.84	≥7<20,999@\$3.56	≥29<150,999@\$3	.56				
3	"	\$ 78.66	≥21<40,999@\$4.27	≥151<600,999@\$	4.27				
4	"	\$ 115.20	>41@\$5.71	≥601@\$5.71					
6	"	\$ 210.05		See link below fo	r larger & commercial rates				

#### **Former STMGID Monthly Rates and Charges:**

Residential:	Monthly Metered M		Meters <2"	Meters >2"
	Base Rate		Usage Chg	Usage Chg
≤3/4"	\$ 10.84		k/gal	k/gal
1"	\$ 13.27		≤6k @\$1.56	≤70k @\$1.52
			>20,001k	>70,001k
1 1/2"	\$ 18.82		≤40k @\$2.52	≤275 k @\$1.78
2"			>40k @1.97	>275k @\$3.56

# **Truckee Meadows Water Authority**

#### **Water Rates**


https://tmwa.com/yourwater/topics-facts/waterrates/

Please reference the PDF located at the website, using the hyperlink referenced, for more in depth explination of the TMWA water rates.

TMWA's Board of Directors sets the Authority's water rates. Visit the links below to view and print individual rate **NOTE**: As of October 1, 2015, all remaining flat rate customers with a meter installed will be billed at a metered rate.

Downloaded 2/13/2024

Appendix B: Sewer Rate Sheets




# **Carson City Sewer Rates**

Sewer Rates as on January 2024:			
Flat Rates:	Mont	thly Rate:	
Single - Family Residential (per unit)	\$	46.43	
Multi - Family Residential (per unit)	\$	31.18	
Metered Rates:	Mon	thly Rate:	
Low-Strength Commercial			
Base Charge	\$	46.43	
Volume charge (per 1,000 gallons of			
metered domestic water)	\$	7.78	
High-Strength Commercial			
Base Charge	\$	46.43	
Volume charge (per 1,000 gallons of			
metered domestic water)	\$	13.74	

Sewer Connection Fees:			Sewer Water Equivent Residential Value			
		\$4,87	71.49			
Sewer Connection Fees calculated by Sev	ver E	quiva	llent Residential Customer (SERC) value; 1 SERC =			
200 gallons						
Sewer Rate Classes S	SERC					
			For all other sewer connections not			
Single -family residence,			specified above, connection charge will			
Mobile home (individual lot)	1.00	\$	4,871.49 be based on the Sewer Equivalent			
Duplex (each living unit)	0.75	\$	3,653.62 Residential Customer (SERC) of proposed development. Value will be assigned by utility director or his designee.			
Apartment (each living unit)	0.65	\$	3,166.47			
Mobile home (individual lot)	1.00	\$	4,871.49			
Mobile park (each pad)	0.65	\$	3,166.47			

Rate Change in the upcoming year? Yes
Are rates posted on your website: Yes

https://www.carson.org/home/showpublisheddocument/80899/637921815402600000



### **Churchill County Sewer Rates**

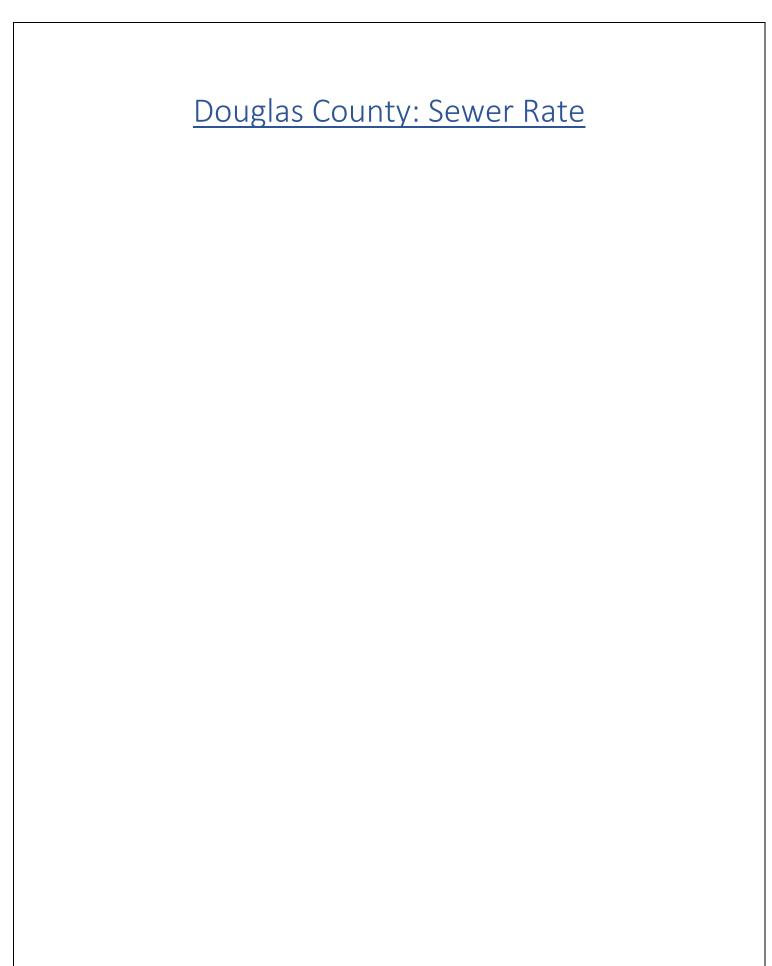
#### Sewer Rates as on January 1, 2024:

Flat Sewer Rates:	Mor	nthly Rate:	
Single - Family Residential (per unit)	\$	63.85	
Metered Sewer Rates:	Mor	nthly Rate:	
Low-Strength Commercial			
Base Charge	\$	63.85	
Volume charge (per 1,000 gallons of metered domestic			
water when > 10,000 gpm)	\$	4.25	
High-Strength Commercial			
Base Charge	\$	63.85	
Volume charge (per 1,000 gallons of metered domestic			
water when > 10,000 gpm)	\$	4.25	plus additional surcharge as
			determined by Churchill County
Sewer Connection Fees:			
Single Family Residential	\$	6,500.00	
Commercial Base Rate	\$	6,500.00	
	\$	350.00	*

<sup>\*</sup>Commercial customer will pay base rate fee of \$6,500.00 as a minimum charge for up to 15 Equivialent Residential Units (ERU). If number of ERU's exdeeds 15, customer will be responsible for an additional amount of \$350.00 per fixture unit. Calculation of ERU and fixture units will be performed using flow formula by Churchill County Building Department.

**Expect Rate Change in the upcoming year?**Yes
Are rates posted on your website:

Yes
<a href="http://nv-churchillcounty.civicplus.com/index.aspx?NID=105">http://nv-churchillcounty.civicplus.com/index.aspx?NID=105</a>



### **Douglas County Sewer Rates**

#### Sewer Rates as on January 2024:

Monthly Rate: See Resolution 2024R-014

FY24: July 1, 2023 - June	\$ 72.08	Per Equivalent Dwelling Unit (EDU). 1 EDU = 250
30, 2024		gallons.
FY25: July 1, 2024 - June	\$ 75.68	Per Equivalent Dwelling Unit (EDU). 1 EDU = 250
30, 2025		gallons.
	N.A.	per gallon for domestic septage*

<sup>\*</sup> Douglas County does not accept septage at the North Valley Wastewater Facility.

#### **Monthly Commercial Fixed Operations Rate**

The monthly commercial fixed operations rate applies to commercial customers when the commercial See Resolution 2016R-055

**Monthly Rate:** 

\$ 44.61

Sewer Connection Fees	See Resolution 2024R-014	
All Douglas County Sewer		
Utility Service areas	\$ 9.960.00	

**Expect Rate Change in the upcoming year?** Yes in accordance with Resolution 2024R-014 Are rates posted on your website:

https://www.douglascountynv.gov/government/departments/public works/sewer utility

# City of Fallon: Sewer Rates (2023)

 $\label{thm:condition} \textbf{Updated information was not provided for this year. Previous year's values used for reference.}$ 

# City of Fallon Sewer Rates

#### Sewer Rates as of January 2023:

Flat Rates:	Mont	hly Rate:
Single - Family Residential (per unit)	\$	35.00
	\$	35.00
Metered Rates:		
Commercial Normal		
Base Charge	\$	11.70
Volume charge (per 1,000 gallons of metered	\$	2.18 per k/gal metered water
domestic water)		
High-Strength Commercial		
Base Charge	\$	11.70
Volume charge (per 1,000 gallons of metered		Determined on a case-by-case basis
domestic water)		

#### **Sewer Connection Fees:**

octror commediate recor			
	3/4" \$	3,000	
	1" \$	6,000	
	1 1/2" \$	12,000	
	2" \$	19,200	
	3" \$	48,000	
	4" \$	120,000	
	6" \$	240,000	

Do you anticipate rate change in the upcoming year? No Are rates posted on your website: No

# Gardnerville Ranchos General Improvement <u>District: Sewer Rates</u>

#### Gardnerville Ranchos GID Sewer Rates

#### Sewer Rates as of January 2024:

	Month	ly Rate:		
Category One*:	\$	23.00		
*Billing rate for connections to Sew	er Syste	em after	May 17, 1990.	
Category Two**:	\$	16.00		
** Billing rate for connections to Se	wer Sys	tem pric	or to May 17, 1990.	
Pump Station 1				
In-District Service Area:	\$	23.00	per month / EDU	Applies to district customers and
	\$	5.00	Lift station fee	annexed into district customers
	\$	28.00		
Pump Station 1				
Out-of-District Customers	\$	36.00	per month / EDU	

#### **Sewer Connection Fees:**

Category II	\$ 6,300.00
Pump Station 1 Surcharge	\$ 1,728.00

Expect Rate Change in the upcoming year? No Are rates posted on your website: Yes

https://www.grgid.com/wp-content/uploads/2018/01/Sewer%20rates.pdf

The Gardnerville Ranchos GID has a contract with MGSD to accept effluent from the Ranchos. The Ranchos maintains it own sewer mains.

Gardnerville Water Company: Sewer Rates
Carson Water Subconservancy District

# Gardnerville Water Company Sewer Rates

\*\*Sewer Service Provided by Minden - Gardnerville Sanitation District\*\*

# <u>Indian Hills General Improvement District:</u> <u>Sewer Rates</u>

### Indian Hills GID Sewer Rates

#### Sewer Rates as on January 2024:

Residential Flat Rate:	Mon	thly Rate:	
	\$	41.72	
			per Equivalent Dwelling Unit (EDU)
			250 gpd = 1 EDU
			Additional charges determined by IHGID
			if discharge contains non-standard
Sewer Connection Fees:	•		
Single Family Residential	\$	5,130.00	

**Expect Rate Change in the upcoming year?** Yes

Are rates posted on your website: Yes

http://indianhillsnevada.com/Sewer.shtml

# <u>Lyon County Utilities – Dayton and</u> <u>Moundhouse: Sewer Rates</u>

# Lyon County - Dayton and Mound House Sewer Rates

#### Sewer Rates as of January 2024

#### Lyon County Sewer Rates for Moundhouse & Dayton:

Flat Rates:	
Single - Family Residential (per unit)	\$ 84.82 per month
Multi Family Residential (per unit)	\$ 77.26 per month
Low Income Single - Family Residential	\$ 57.29 per month
Metered Rates:	
Commercial & Industrial	
Base Charge (No Usage Allowance)	\$ 34.79 per month
Volume charge (per 1,000 gallons of metered	
domestic water)	\$ 6.24 per k/gal
High-Strength Commercial	
Base Charge	\$ 34.79 per month
Volume charge (per 1,000 gallons of metered	Determined on a case-by-case basis
domestic water)	

#### **Sewer Connection Fees:**

Single Family Residential	
Reimbursement Fee - Collection	\$ 307.00
Bond Payments Fee	\$ 2,200.00
Capital Facility Charge	\$ 7,109.00
Total Sewer Service Connection Fee	\$ 9,616.00

# Do you anticipate rate change in the

upcoming year? No
Are rates posted on your website? Yes

https://legistarweb-production.s3.amazonaws.com/uploads/attachment/pdf/472323/Resolution - Rates.pdf

# Minden Gardnerville Sanitation District: Sewer Rates

#### Minden Gardnerville Sanitation District Sewer Rates

#### Sewer Rates as on January 2024:

Sewer User Fees: (Billed quarterly)

First Quarter:	\$ 67.16	per EDU
Second Quarter:	\$ 67.16	per EDU
Third Quarter:	\$ 67.16	per EDU
Fourth Quarter:	\$ 67.16	per EDU

#### **Connection Fees\*:**

Residential						
		N/A		includes 1 EDU		
Commercial						
				per Equivalent		per EDU
				Dwelling Unit (in		(in GRGID
				MGSD Service		Service
	Capacity fee**	\$	5,720.00	Areas)	\$ 4,810.00	Areas)

<sup>\*</sup>Connection Fees will be discontinued

<sup>\*\*</sup>There are two different capacity fees depending on the area of service.

_			
- ( )	uestion	•	
u	uestion	Э,	

Expect Rate Change in the upcoming year? yes
Are rates posted on your website: yes

https://www.mgsdistrict.org/billpayment/

**Service Connections:** 

Residential: 3,264
\*Multi-Family: 51
Commercial: 377
Irrigation: \*\*\*Other: -

\*\*Metered Connections: N/A
Unmetered Connections: 3,692
Re-Use Connections: N/A
Bill Frequency: Quarterly

Unidentified

System Losses: N/A

Conservation Plan: N/A

Reason for N/A

**Water Conservation:** 

Rate Increase Effective: 2024

The Minden-Gardnerville Sanitation District also has a contract with Gardnerville Ranchos GID to provide sewer treatment service to the area. Gardnerville Ranchos GID bills its residents for sewer treatment service.

# <u>Lyon County Utilities – Silver Springs: Sewer</u> <u>Rates</u>

# Lyon County - Silver Springs Sewer Rates

Sewer Rates as on January 2024:

Sewer Service in Silver Springs provided by Lyon County

**Lyon County Sewer Rates for Silver Springs:** 

Monthly Rate:					
Monthly Rate	\$	22.00	per EDU*		
*A			a simple family described and the control of the co		
	, reters	to a one	e single family dwelling unit with an estimated sewage flow		
of 242 gpd.					

**Expect Rate Change in the upcoming year?** No **Are rates posted on your website:** No

**Sewer Connection Fees:** The majority of customers pay connection fee via tax assessment

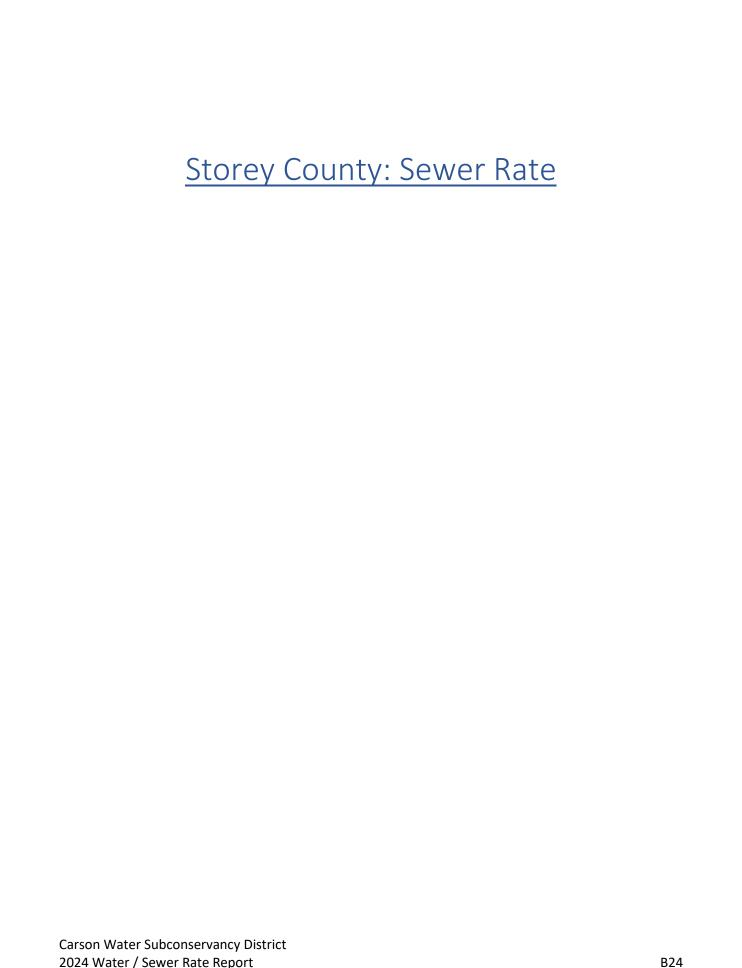
However, if the connection fee did not have an assessment, the fee

would be \$8,264.00

# Stagecoach General Improvement District: <u>Sewer Rates</u>

# Stagecoach GID Sewer Rates

Sewer Rates as on January 2024:					
All the homes in the Staagecoach General Improvement District are on septic systems; therefore, sewer rates are not applicable.					



# Storey County Sewer Rates

### Sewer Rates as of January 1, 2024.

	•	USDA Loan Repayment	Total Rate:	Base
\$	20.49	35.61	\$	56.10

Commercial Sewer Rate:		USDA Loan Repayment	Total Base Rate:	е
Monthly Base Rate:	\$ 31.60	44.53	\$ 76.	13
	Usage charge per k/gal			
Monthly Usage fee:	Include 2,000 gallons of water usage			

#### **Sewer Connection Fees:**

Standard Connection Fees with meter		
Residential:	\$	3,300.00
Commercial:	\$	9,600.00

Recconnect Fee: \$60 for non-payment, \$1200 total disconnect	ct
---	----

**Expect Rate Change in the upcoming year?** 

Yes for monthly, but it's not determined

Are rates posted on your website?

Yes